# 4700 IN-LINE SLIDER / LIFT & SLIDE

SYSTEN

## Sightlines

Frame depths 115 and 120 mm, 185 mm 3 rails

Interlock 47 mm

## Polyamide Strip Length

20-25 mm

#### **Profile Thickness**

Balcony 1.5 mm

# Glazing

Max. 36 mm, Min. 26 mm

## Maximum Sash Dimensions


Width (L) 2500 mm, Height (H) 3000 mm

## Maximum Sash Weight

Slide 280 Kg

Lift & Slide 300 Kg

Consult maximum weight and dimensions according to typologies









4700 IN-LINE SLIDER / LIFT & SLIDE SYSTEM



This sliding system, available both in-line slider and lift & slide versions, becomes an ideal solution for closing large spans. It presents modern aesthetics in straight lines, a reduced interlock section and large glazed surfaces that ensure bright and comfortable areas, due to its thermal and acoustic performance.



- Up to 3 meters height
- Maximized glazed surface
- 47 mm interlock
- Faster manufacturing
- High security







Double glazing Ug=1.0 / Triple glazing Ug=0.7 (I) Two sashes 5 m x 3 m

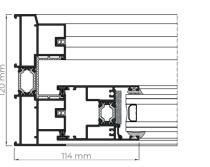


<sup>\*</sup> Reference slide test 1,8 x 2,2 m / 2 sashes / \*\* Reference lift & slide test 4,0 x 2,50 m / 2 sashes Security test: Reference test 2,40 x 2,40 m / 2 sashes

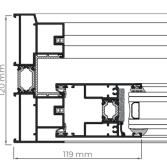
#### IN-LINE SLIDER

DRAINAGE SOLUTIONS

Hidden Drainage



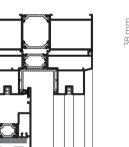
# LIFT & SLIDE

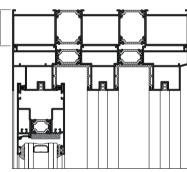


250 mm Subcill

#### HEAD EXTENSION - 38 mm









1 rail (1 sash + 1 fixed light) 2, 3 & 4 rails In-pocket









